BYSS Series Non-polarity DC Isolator Switch **ZBENY**





1 Waterproof Plug

- 2 IP66 Ingress Protection
- 3 Sealed Plug
- 4 Knob
- 5 Standard
- 6 Brand
- 7 Type
- 8 LOCK
- 9 ON
- 10 OFF

BYSS-50



Application

ZIBENY BYSS Series DC Isolator is application for 1000V, 1500V commercial system or solar ground. Up to 35A at 1500V, 50A at 1000V. As the solar panels current rating increasing, the solar PV systems require higher voltage and current rating isolators. ZJBENY developed compact BYSS-50 for solar commercial systems and solar ground.

Feature

- IP66, UV Resistance
- Arcing Time < 3ms
- Earth Terminal
- IEC60947-3, AS60947.3
- 2 Pole, 4 Poles Available(Single | Double String)
- DC-PV2 / DC-21B: 35A up to 1500VDC

Appearance Introduction

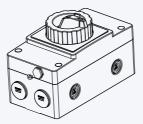


Parameter

Туре		BYSS-50, BYSS.1-50, BYSS.2-50			
Function		Isolator, Control			
Standard		IEC60947-3, AS60947.3			
Utilization category		DC-PV2/DC-21B			
Pole		4P			
Rated frequency		DC			
Rated operational vol	tage (U _e)	500V, 600V, 800V, 1000V, 1200V, 1500V			
Rated operational current (I_e)		See the next page			
Rated insulation volta	age (<i>U</i> _i)	1200V			
Conventional free air thermal current(I_{th})		11			
Conventional enclosed thermal current(I_{the})		Same as <i>I</i> _e			
Rated short-time withstand current (I_{cw})		1.5kA,1s			
Rated short-time mak	king capacity (I _{cm})	2kA			
Rated conditional sho	ort-circuit current (I _{cn})	3kA			
Rated impulsed withs	tand voltage (U_{imp})	8.0kV			
Overvoltage category	/	П			
Suitability for isolation	า	Yes			
Polarity		No polarity, "+" and "-" polarities could be interchanged.			
Service Life/Cycle C	peration				
Mechanical		10000			
Electrical		1000			
Installation Environ	ment				
Ingress Protection	Enclsoure	IP66			
Ingress Frotection	Switch body	IP20			
Storage Temperature		-50°C ~ +90°C			
Operation Temperatu	re	-40°C ~ +85°C			
Mounting Type		Vertically or horizontally			
Pollution degree		3			
Suitable environment		Outdoor / Indoor			
		0 0 0 0 0 0 0 0 0 0 0 0 0 0 0 0 0 0 0 0			



Breathing Valve



Remarks:

ZJBENY DC Isolator has a breathing valve already, to avoid the condensation issue.

Identification	Rating data			
Switch, unenclosed - catalogue number (with DC-PV2 rating)	BYSS.1-50, BYSS.2-50			
Specific dedicated individual enclosure - catalogue number (with minimum IP56NW rating)	BYSS-50 IP66NW			
Assembly of switch and specific dedicated individual enclosure - catalogue number	1			
I_{th} rated thermal current, unenclosed, at 40°C shade ambient air temperature	50 amps			
I_{the} rated thermal current, indoors, at 40°C shade ambient air temperature, in a specific dedicated enclosure	50 amps			
<i>I</i> _{the} rated thermal current <u>outdoors</u> at 40°C shade ambient air temperature <u>without solar</u> <u>effects in</u> a specific dedicated enclosure rated IP66NW	50 amps			
<i>I</i> _{the} solar current value outdoors at 60°C shade ambient air temperature (see D.8.3.11,table D3), with solar effects in a specific dedicated enclosure rated IP66NW	50 amps			
	<i>U</i> ℯ rated operational voltage DC Volts	<i>l</i> _e ; DC-PV2 rated operational current Amps	I _(make) and I _{c(break)} DC-PV2 4 x I _e Amps	
	≤300	50	200	
2 pole	600	50	200	
(_1/_2/)	1000	50	200	
	1200	32	128	
	1500	16	64	
4 polo	≤300	50	200	
4 pole	600	50	200	
$(\underline{1} \underline{2} \underline{3} \underline{4}))$	1000	50	200	
	1200	50	200	
	1500	35	140	



Wiring Diagram for Rated operational voltage Ue (V) & Rated operational current le (A)

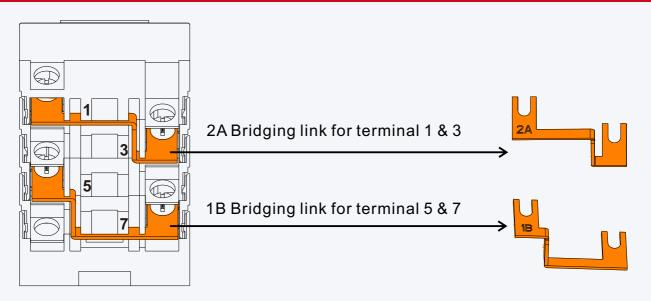
Contacts wiring diagram	300V	600V	1000V	1200V	1500V	Poles in series	Number of Strings	Type Number
$ \begin{array}{cccccccccccccccccccccccccccccccccccc$	50A	50A	50A	32A	16A	2	2	4
$ \begin{array}{cccccccccccccccccccccccccccccccccccc$	50A	50A	50A	50A	35A	4	1	4B

Switching Configurations

Туре	4-pole	4-pole with Input and Output bottom
1	4	4B
Contacts Wiring graph	$ \begin{array}{cccccccccccccccccccccccccccccccccccc$	$ \begin{array}{cccccccccccccccccccccccccccccccccccc$
Switching example		

Bridging links installation

installed correctly



* Warning: Verify that all connections (including bridging link connections) are suitable for the rated current, prepared to ensure only conductive parts are clamped and tightened to the manufacturers required torque before energization.



Terminals / connection

Туре		BYSS-50, BYSS.1-50, BYSS.2-50	
Number of poles		4-pole	
Terminal designation	, main circuit	1; 3; 5; 2; 4; 6; 7; 8	
Type of terminal, ma	in circuit	Screw terminal	
Rated cross section a	area, main circuit	4.0-16mm ²	
Type of onductor		4-16mm ² (Rigid: Solid or Stranded)	
	7772	4-10mm ² (Flexible)	
Number of conductor	rs per terminal	1	
Required preparation	n of the conductor	Yes	
Stripping length (mm), main circuit		8mm	
Tightening torque (M4), main circuit		Min: 1.2Nm	
		Max: 1.8Nm	

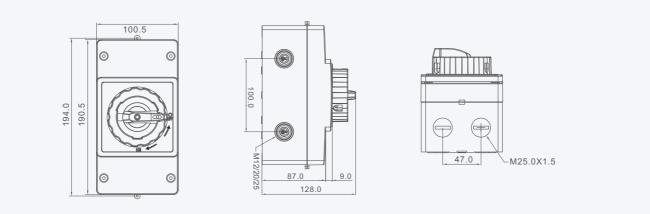
IP Rating



Remarks:

ZJBENY DC Isolator can be installed in any direction, but must do well performance for waterproof.

Dimensions(mm)



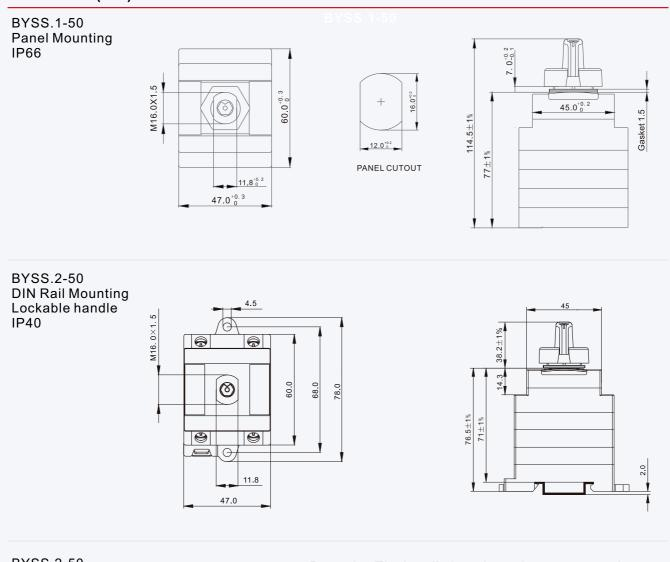


Data according to AS60947-3: 2018

Main Contacts		Туре	BYSS-50	Appendix B5
Rated thermal current I _{the}	А	35	Making &	
Rated insulation voltage U _i	V	1500	Breaking	
Distance of contacts (per pole)		mm	8	5x
Rated operational current le (DC-PV2)			operations	
1 pole	300V	А	25	100
1 –	400V	А	10	40
-	500V	А	8	32
_1/ -	600V	А	8	32
-	800V	А	3	12
-	1000V	А	2	8
4-pole	500V	А	50	200
2 pole in series 4	600V	А	50	200
	700V	А	50	200
_1/_2/	800V	А	50	200
	900V	А	50	200
-	1000V	А	50	200
-	1200V	А	25	100
	1500V	А	16	64
2-pole	500V	А	50	200
4 pole in series 4B	600V	А	50	200
	700V	А	50	200
1 / 0 / 8 / 4 /	800V	А	50	200
_1/_2/_3/_4/	900V	А	50	200
-	1000V	А	50	200
-	1200V	А	50	200
	1500V	А	35	140



Dimensions(mm)



BYSS.2-50 Base Mounting (Door coupling) Lockable handle IP66

Remarks: The handle length can be custom-made.

